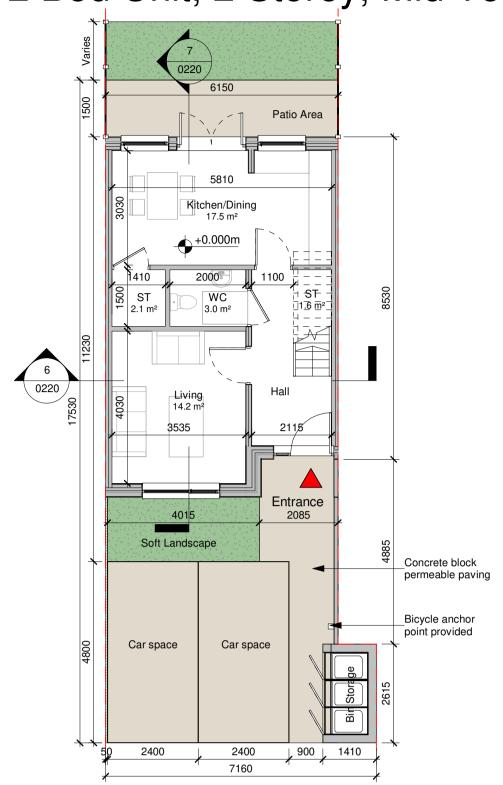
## **Building Type H21**

## 2 Bed Unit, 2 Storey, Mid Terrace



Ground Floor
1:100

Unit H21 - Room Schedule							
Room	Area	Min Req Area					
Bath	5.2 m <sup>2</sup>	N/A					
Bedroom 1	13.8 m <sup>2</sup>	13.0 m <sup>2</sup>					
Bedroom 2	11.7 m <sup>2</sup>	11.4 m²					
Ensuite	3.4 m <sup>2</sup>	N/A					
HP	1.1 m <sup>2</sup>	1.0 m <sup>2</sup>					
Kitchen/Dining	17.5 m <sup>2</sup>	17.0 m <sup>2</sup>					
Living	14.2 m <sup>2</sup>	13.0 m <sup>2</sup>					
ST	6.5 m <sup>2</sup>	4.0 m <sup>2</sup>					
WC	3.0 m <sup>2</sup>	N/A					

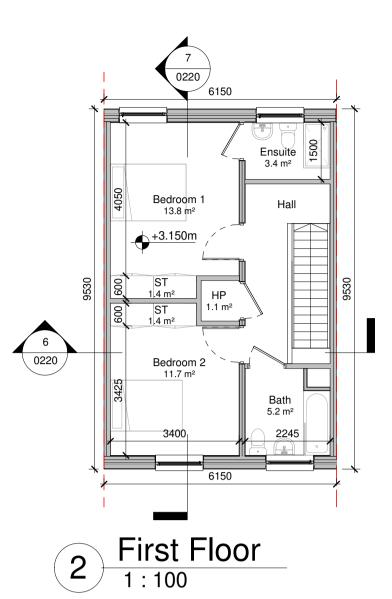
## **Gross Floor Area**

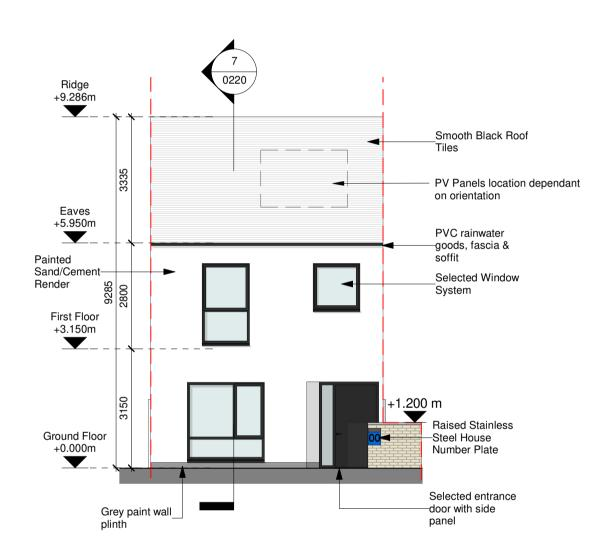
Ground Floor	48.9 m <sup>2</sup>
First Floor	46.8 m <sup>2</sup>
Total:	95.7 m <sup>2</sup>

Total Min Req Area: 80m<sup>2</sup>
Total Building on Site: 37

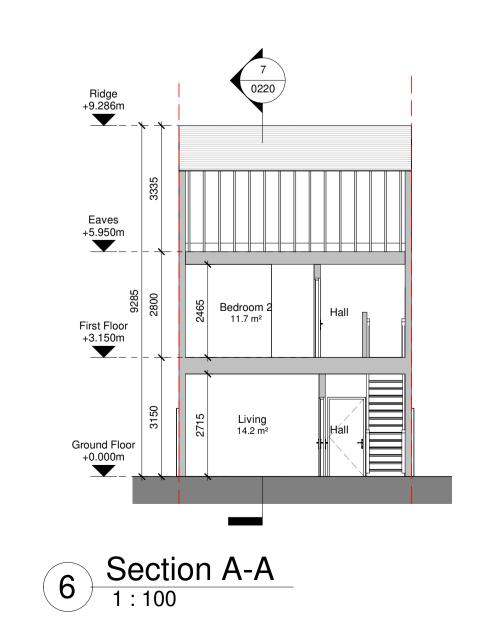
\*Refer to Architect's Design Statement for selected material & finishes on buildings

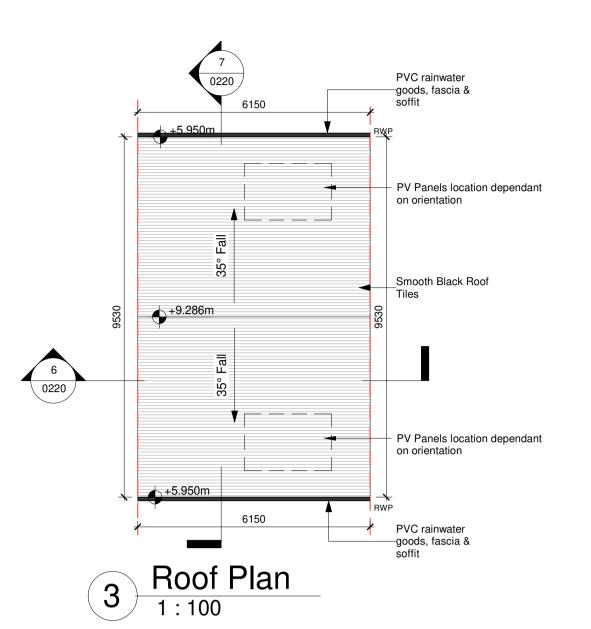
\*\*Refer Site Layout Plan for individual orientation of Building. Drawing no. CHD-WIL-ZZ-ZZ-DR-A-0070 CHD-WIL-ZZ-ZZ-DR-A-0071 CHD-WIL-ZZ-ZZ-DR-A-0072 CHD-WIL-ZZ-ZZ-DR-A-0073 CHD-WIL-ZZ-ZZ-DR-A-0074 CHD-WIL-ZZ-ZZ-DR-A-0075 CHD-WIL-ZZ-ZZ-DR-A-0076

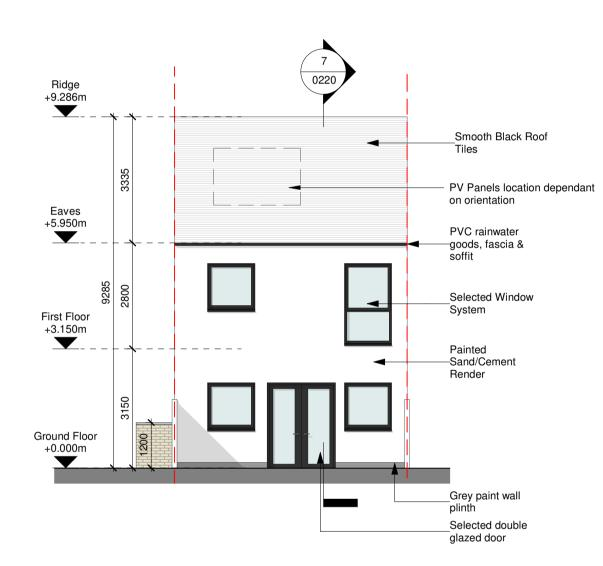




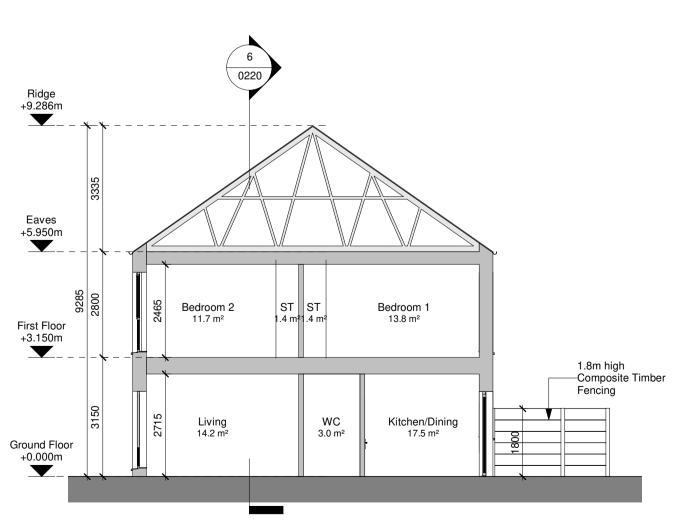
Front Elevation
1:100



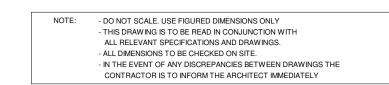




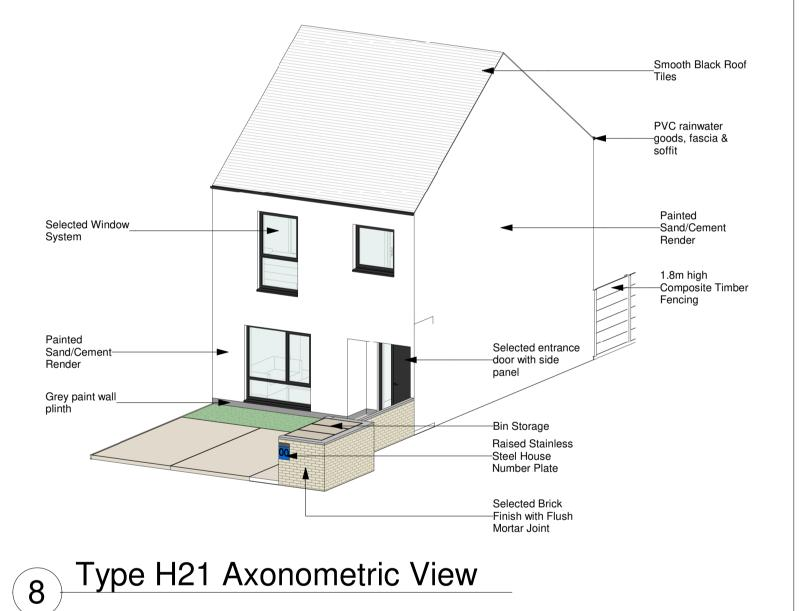




7 Section B-B 1:100



REV.	DATE	DESCRIPTION	DRWN	CH'KD.	APP'RD.
P01	06.06.22	Issue for SHD Stage 3 Submission	LC	MT	POM



WILSON ARCHITECTURE

St. Patrick's Place, Wellington Road, Cork

36 Pembroke Road, Dublin 4

t +353 (0)21 4555255

info@wilsonarchitecture.ie

www.wilsonarchitecture.ie

Www.wilsonarchitecture.ie

House Type H21 - GA Drawing

FILE NAME

CHD-WIL-H21-ZZ-DR-A-0220

S01 P01 2118

COPYRIGHT This drawing or design may not be reproduced without permission.